

EST. 1947





FEATURES

RECTANGULAR BACKPLATE, TUBULAR COLUMN WITH TRIANGULAR CANOPY AND KNURLED ROTARY DIMMER SWITCH GIVE A TIMELESS STYLE. UPRIGHT COLUMN SWIVELS LEFT/RIGHT. THE CANOPY ROTATES TO GIVE A FULL RANGE OF DIRECTIONAL LIGHT AND HAS INTERNAL POLISHED METAL REFLECTOR FOR INCREASED LIGHT OUTPUT.

MATERIAL

STEEL

FINISH

ENGLISH BRASS (EBR)

RECOMMENDED LAMP

1 X E14 4W LED 2700K

CERTIFICATIONS

DIMENSIONS

FULL TECHNICAL SPECIFICATION

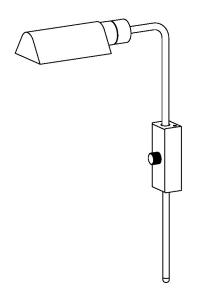
MATERIAL	STEEL	DIMMABLE AS STANDARD?	YES
FINISH	ENGLISH BRASS (EBR)	DIMMING TYPE	PHASE
LAMPHOLDER TYPE	E14	INSULATION RATING	CLASSI
RECOMMENDED LAMP	1 X E14 4W LED 2700K	IP RATING	IP20
MAX WATTAGE (RETROFIT)	30W	PROJECTION	320MM
CE	YES	BACKPLATE DIMENSIONS	125 X 50MM
UKCA	YES	NET PRODUCT WEIGHT	1.05KG
UL	YES	OVERALL HEIGHT AS SHOWN	520MM
SWITCH TYPE	ROTARY DIMMER	OVERALL WIDTH AS SHOWN	90MM

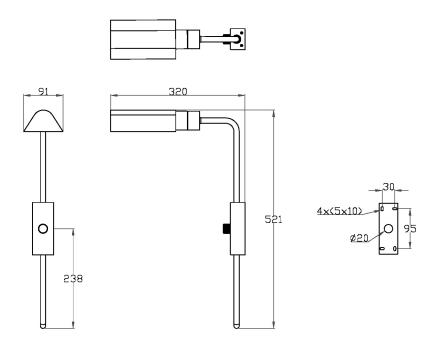
FOR MORE INFORMATION ABOUT THIS PRODUCT:

Email: sales@chelsom.co.uk | Call: +44 (0)1253 831400

- CHELSOM -

EST. 1947





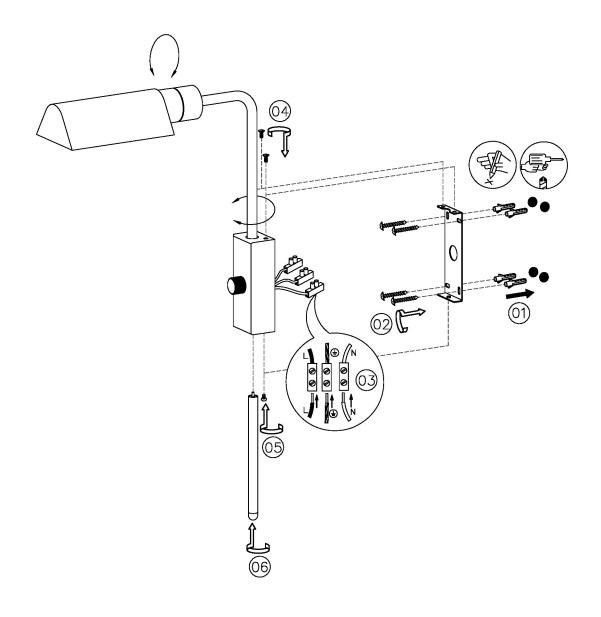
TO/10/W1
Revision A

www.chelsom.co.uk

- CHELSOM-

EST. 1947

FOLLOW THE NUMBERED ASSEMBLY SEQUENCE



www.chelsom.co.uk