

EST. 1947





FEATURES

LED READING LIGHT WITH GROOVED CYLINDRICAL HEAD AND HIGH QUALITY FOCUSSING LENS. BACKPLATE HOUSES INTEGRAL PUSH SWITCH. PRICE INCLUDES REMOTE DRIVER. FOR THE USA MARKET, THE PRODUCT CAN BE HARDWIRED OR SUPPLIED WITH CABLE AND PLUG.

MATERIAL

STEEL

FINISH

BRUSHED NICKEL (BN)

CERTIFICATIONS

C € 器 収 □ IP20



DIMENSIONS



FULL TECHNICAL SPECIFICATION


MATERIAL	STEEL	DIMMABLE AS STANDARD?	BY REQUEST ONLY
FINISH	BRUSHED NICKEL (BN)	INSULATION RATING	CLASS II
LAMPHOLDER TYPE	INTEGRAL LED	IP RATING	IP20
INTEGRAL LIGHT SOURCE	LED 1W 2700K	WIDTH	62
COLOUR TEMPERATURE	2700K	HEIGHT	62
WATTAGE (W) - INTEGRAL LED	1W	PROJECTION	65MM
CE	YES	BACKPLATE DIMENSIONS	60MM DIAMETER
UKCA	YES	CUTOUT DIMENSIONS	45MM DIAMETER
UL	YES	NET PRODUCT WEIGHT	0.3KG
DRIVER LOCATION	REMOTE	OVERALL HEIGHT AS SHOWN	60MM
SWITCH TYPE	PUSH	OVERALL WIDTH AS SHOWN	60MM

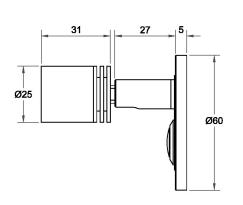
FOR MORE INFORMATION ABOUT THIS PRODUCT:

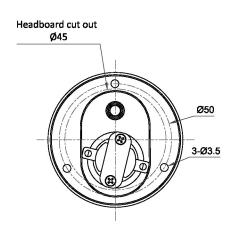
Email: sales@chelsom.co.uk | Call: +44 (0)1253 831400

- CHELSOM -

EST. 1947





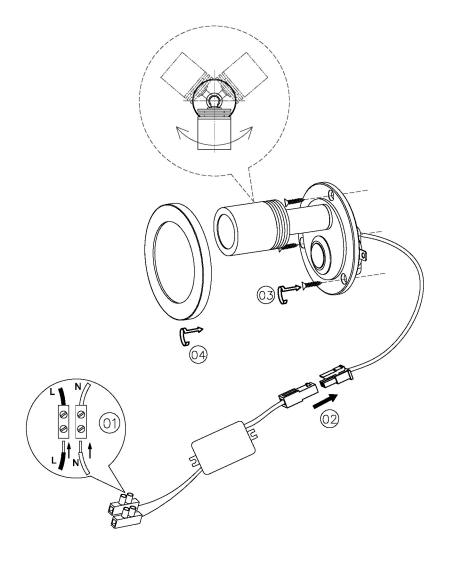


LED/750 Revision A

- CHELSOM -

EST. 1947

FOLLOW THE NUMBERED ASSEMBLY SEQUENCE



SLR Information

This product contains a light source of Energy Efficiency Class E Regulation 2021 No. 1095



Non-replaceable light source



Control gear replaceable by qualified person

www.chelsom.co.uk