

EST. 1947

CUSTOM DIAMOND

DM/87/6 with optional shade QCY/14/BL/GHB



FEATURES

A STRONG GEOMETRIC DIAMOND FRAME SUSPENDS BLACK CHINTZ CYLINDER SHADES WITH A GOLD HERRINGBONE PATTERN INSIDE TO GIVE A WARM AND DECORATIVE AMBIENT GLOW. ALTERNATIVE FINISHES, LARGER SIZES, DIFFERENT SHAPES AND SHADE OPTIONS AVAILABLE. PLEASE CONTACT CHELSOM WITH YOUR IDEAS AND CONCEPTS.

MATERIAL

STEEL

FINISH

SATIN BLACK

RECOMMENDED LAMP

6 X E27 7W LED 2700K

CERTIFICATIONS

DIMENSIONS



FULL TECHNICAL SPECIFICATION

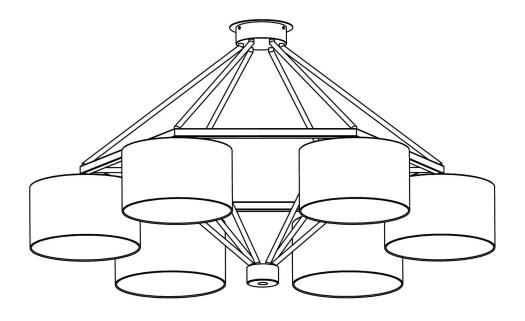
MATERIAL	STEEL	DIMMING TYPE	PHASE
FINISH	SATIN BLACK	INSULATION RATING	CLASS I
LAMPHOLDER TYPE	E27	IP RATING	IP20
RECOMMENDED LAMP	6 X E27 7W LED 2700K	WIDTH WITH SHADE	1480
MAX WATTAGE (RETROFIT)	30W	HEIGHT WITH SHADE	840
CE	YES	CEILING PLATE DIMENSIONS	200MM DIAMETER
UKCA	YES	NET PRODUCT WEIGHT	13KG
UL	YES	OVERALL HEIGHT AS SHOWN	840MM
SUSPENSION TYPE	FIXED ROD	OVERALL WIDTH WITH SHADE AS	44001414
DIMMABLE AS STANDARD?	YES	SHOWN	1480MM

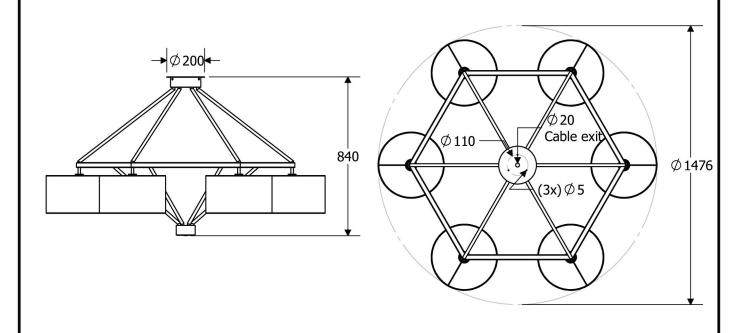
FOR MORE INFORMATION ABOUT THIS PRODUCT:

Email: sales@chelsom.co.uk | Call: +44 (0)1253 831400

- CHELSOM-

EST. 1947





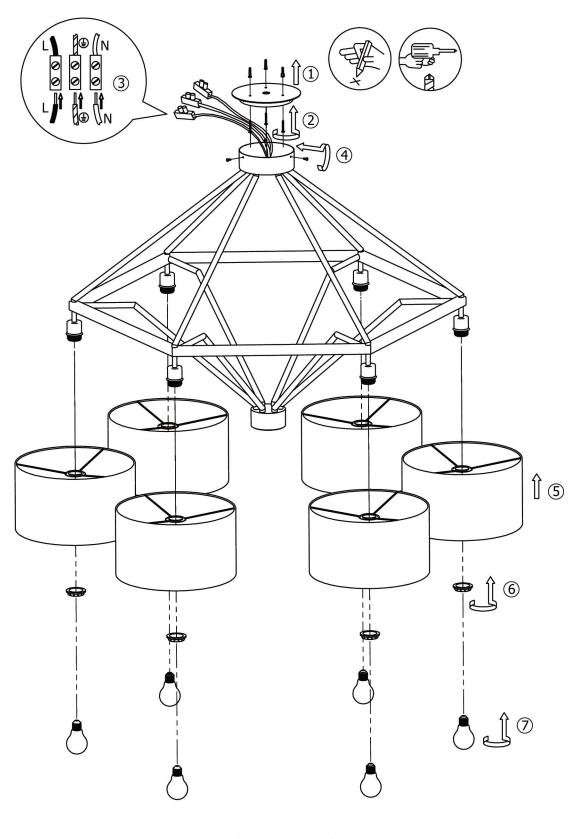
DM/87/6

Revsion A

www.chelsom.co.uk

- CHELSOM-

EST. 1947



www.chelsom.co.uk