EST. 1947





## **FEATURES**

AN ORGANIC DESIGN GIVING A RANDOM PATTERN OF ARMS AND OPAL GLOBES. GLASSES HAVE THREADED INSERTS TO SCREW ON FOR A DURABLE FIXING. CUSTOM DESIGNS AND SIZES CAN BE MANUFACTURED. SUPPLIED FLAT-PACKED TO REDUCE PACKAGING VOLUME AND CARBON FOOTPRINT.

## **MATERIAL**

STEEL AND GLASS

#### **FINISH**

BRUSHED BRASS (BRB) WITH MATT OPAL GLASS

## **RECOMMENDED LAMP**

6 X E14 4.5W LED 2700K

## **CERTIFICATIONS**

## **DIMENSIONS**



## **FULL TECHNICAL SPECIFICATION**

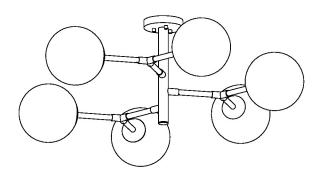
MATERIAL	STEEL AND GLASS	DIMMING TYPE	PHASE
FINISH	BRUSHED BRASS (BRB)	INSULATION RATING	CLASSI
	WITH MATT OPAL GLASS	IP RATING	IP20
LAMPHOLDER TYPE	E14	WIDTH	900
RECOMMENDED LAMP	6 X E14 4.5W LED 2700K	HEIGHT	365
MAX WATTAGE (RETROFIT)	30W		
CE	VEC	CEILING PLATE DIMENSIONS	120MM DIAMETER
CE	YES	NET PRODUCT WEIGHT	6KG
UKCA	YES	OVERALL HEIGHT AS SHOWN	365MM
UL	YES		
SUSPENSION TYPE	FIXED ROD	OVERALL WIDTH AS SHOWN	900MM
SUSPENSION I TPE	FIXED ROD		
DIMMABLE AS STANDARD?	YES		

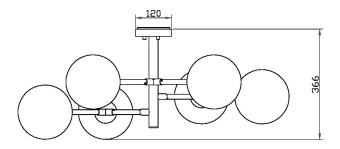
## FOR MORE INFORMATION ABOUT THIS PRODUCT:

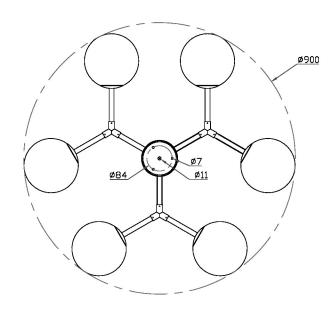
Email: sales@chelsom.co.uk | Call: +44 (0)1253 831400

# - CHELSOM -

EST. 1947





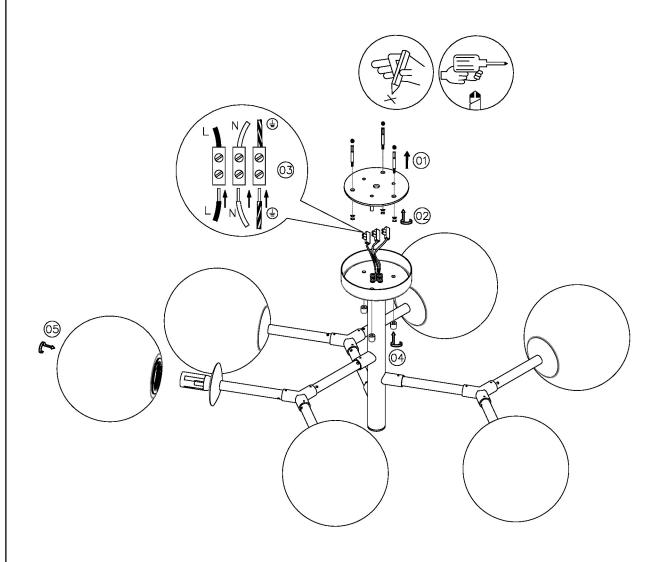


CE/6 Revision A

## - CHELSOM -

**EST. 1947** 

## **FOLLOW THE NUMBERED ASSEMBLY SEQUENCE**



www.chelsom.co.uk