EST. 1947





FEATURES

ARM SWIVELS LEFT/RIGHT. PRICE AND DIMENSIONS INCLUDE SHADE SHOWN.

MATERIAL

STEEL

FINISH

POLISHED CHROME (C)

RECOMMENDED LAMP

1 X E27 7W LED 2700K

CERTIFICATIONS



DIMENSIONS



FULL TECHNICAL SPECIFICATION

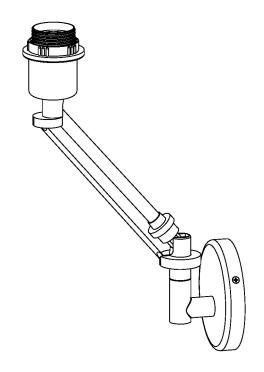
MATERIAL	STEEL	INSULATION RATING	CLASS I
FINISH	POLISHED CHROME (C)	IP RATING	IP20
LAMPHOLDER TYPE	E27	WIDTH WITH SHADE	150
RECOMMENDED LAMP	1 X E27 7W LED 2700K	HEIGHT WITH SHADE	420
MAX WATTAGE (RETROFIT)	30W	PROJECTION	270MM
CE	YES	BACKPLATE DIMENSIONS	100MM DIAMETER
UKCA	YES	NET PRODUCT WEIGHT	0.9KG
UL	YES	OVERALL HEIGHT AS SHOWN	420MM
DIMMABLE AS STANDARD?	YES	OVERALL WIDTH AS SHOWN	170MM
DIMMING TYPE	PHASE		

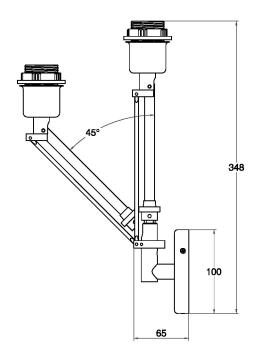
FOR MORE INFORMATION ABOUT THIS PRODUCT:

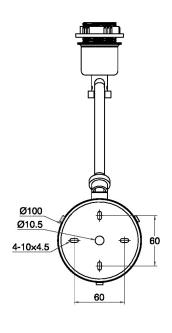
Email: sales@chelsom.co.uk | Call: +44 (0)1253 831400

-CHELSOM-

EST. 1947







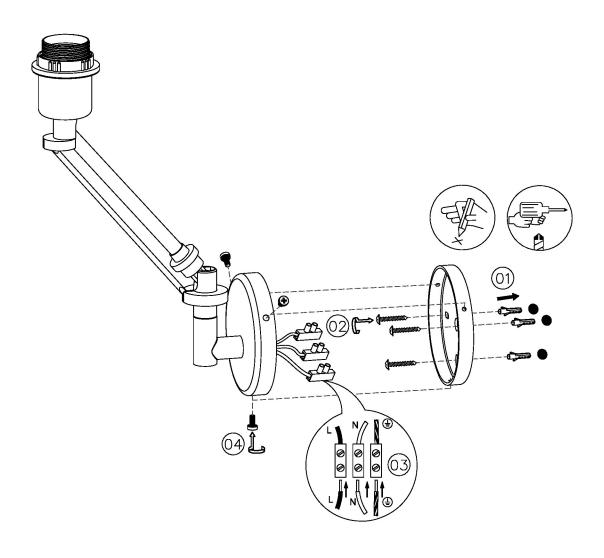
AL/52/W1
Revision A

www.chelsom.co.uk

- CHELSOM -

EST. 1947

FOLLOW THE NUMBERED ASSEMBLY SEQUENCE



www.chelsom.co.uk