

EST. 1947





FEATURES

THE CYLINDRICAL HEAD HAS A BLACK ON/OFF SWITCH. RECTANGULAR BACKBOX HOUSES AN INTEGRAL DRIVER. PRICE INCLUDES INTEGRAL DRIVER.

MATERIAL

STEEL

FINISH

BLACK BRONZE (BB)

CERTIFICATIONS

(€ ¼ **¼ L** ± IP20



DIMENSIONS



FULL TECHNICAL SPECIFICATION

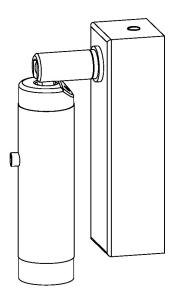
MATERIAL	STEEL	DIMMABLE AS STANDARD?	BY REQUEST ONLY
FINISH	BLACK BRONZE (BB)	INSULATION RATING	CLASSI
LAMPHOLDER TYPE	INTEGRAL LED	IP RATING	IP20
INTEGRAL LIGHT SOURCE	LED 1W 2700K	WIDTH	30
COLOUR TEMPERATURE	2700K	HEIGHT	100
WATTAGE (W) - INTEGRAL LED	1W	PROJECTION	150MM
CE	YES	BACKPLATE DIMENSIONS	100 X 30MM
UKCA	YES	NET PRODUCT WEIGHT	0.25KG
UL	YES	OVERALL HEIGHT AS SHOWN	100MM
DRIVER LOCATION	INTEGRAL	OVERALL WIDTH AS SHOWN	30MM
SWITCH TYPE	PUSH		

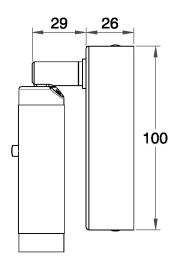
FOR MORE INFORMATION ABOUT THIS PRODUCT:

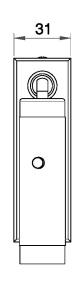
Email: sales@chelsom.co.uk | Call: +44 (0)1253 831400

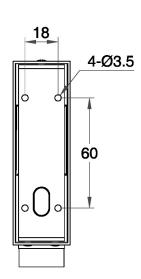
- CHELSOM -

EST. 1947







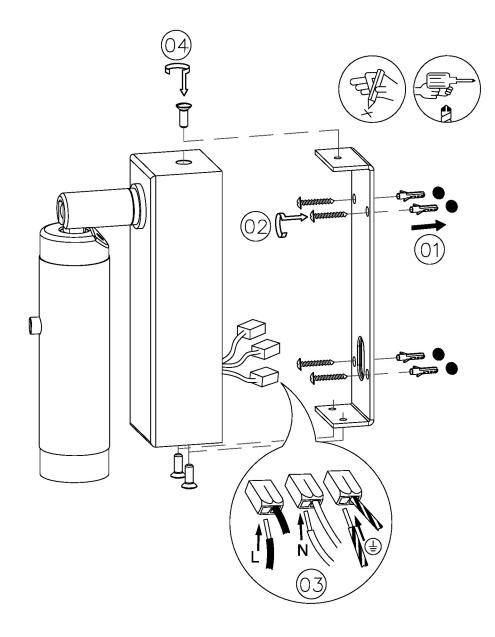


LED/10A
Revision A

- CHELSOM -

EST. 1947

FOLLOW THE NUMBERED ASSEMBLY SEQUENCE



SLR Information

This product contains a light source of Energy Efficiency Class E Regulation 2021 No. 1095



Non-replaceable light source



Control gear replaceable by qualified person