TRIP

EST. 1947



FEATURES

HAS AN INTEGRAL DRIVER AND TWO SWITCHES, ONE FOR THE MAIN LIGHT AND ONE FOR THE LED READING LIGHT. DIFFERENT SWITCHING OPTIONS ARE AVAILABLE FOR MINIMUM QUANTITIES. SHADE IS BESPOKE AND HAS INTEGRAL TOP PARCHMENT DIFFUSER. OTHER FABRIC OPTIONS ARE AVAILABLE.

MATERIAL

STEEL

FINISH

SATIN BLACK (BL)

RECOMMENDED LAMP

1 X E27 7W LED 2700K PLUS 1 X LED 1W 2700K

CERTIFICATIONS



DIMENSIONS



FULL TECHNICAL SPECIFICATION

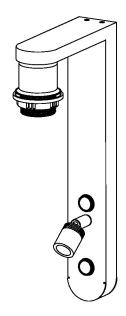
MATERIAL	STEEL	DRIVER LOCATION	INTEGRAL
FINISH	SATIN BLACK (BL)	SWITCH TYPE	ROCKER
LAMPHOLDER TYPE	E27 AND INTEGRAL LED	DIMMABLE AS STANDARD?	BY REQUEST ONLY
RECOMMENDED LAMP	1 X E27 7W LED 2700K	INSULATION RATING	CLASSI
	PLUS 1 X LED 1W 2700K	IP RATING	IP20
COLOUR TEMPERATURE	2700K	PROJECTION	235MM
MAX WATTAGE (RETROFIT)	30W	BACKPLATE DIMENSIONS	325 X 50MM
WATTAGE (W) - INTEGRAL LED	1W	NET PRODUCT WEIGHT	2.5KG
CE	YES		
UKCA	YES	OVERALL HEIGHT AS SHOWN	325MM
		OVERALL WIDTH AS SHOWN	200MM
UL	YES		

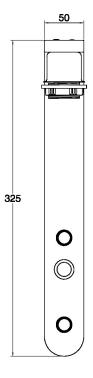
FOR MORE INFORMATION ABOUT THIS PRODUCT:

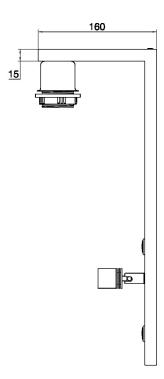
Email: sales@chelsom.co.uk | Call: +44 (0)1253 831400

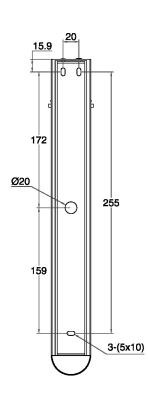
-CHELSOM-

EST. 1947









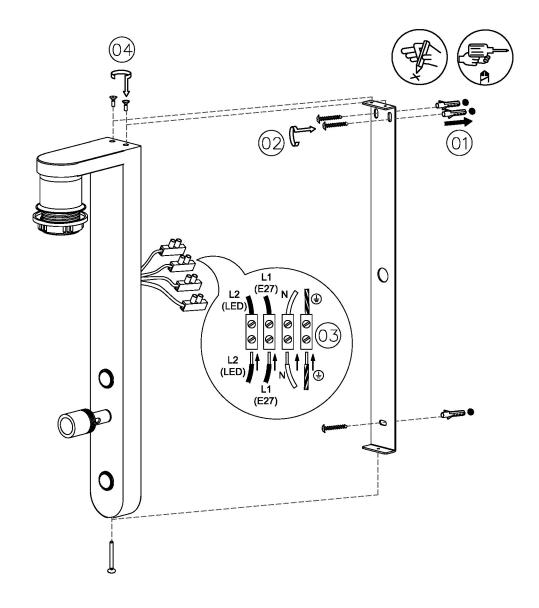
TR/4/W1/LED
Revision A

www.chelsom.co.uk

- CHELSOM -

EST. 1947

FOLLOW THE NUMBERED ASSEMBLY SEQUENCE



SLR Information

This product contains a light source of Energy Efficiency Class E Regulation 2021 No. 1095



Non-replaceable light source



Control gear replaceable by qualified person

www.chelsom.co.uk