EST. 1947





FEATURES

A SIMPLE CIRCULAR WALL LIGHT FEATURING TWO CONCENTRIC RINGS OF LED WARM WHITE LIGHT WHICH CAST LIGHT FORWARD WHILST AT THE SAME TIME CREATING A HALO OF LIGHT BACK ONTO THE WALL BEHIND. AVAILABLE IN TWO SIZES, THIS DESIGN IS IDEAL FOR HOTEL GUESTROOM, CORRIDOR OR OTHER PUBLIC AREAS. CAN ALSO BE CEILING MOUNTED.

MATERIAL

STEEL AND FROSTED ACRYLIC

FINISH

GOLDEN BRONZE WITH SATIN BLACK

CERTIFICATIONS

DIMENSIONS



FULL TECHNICAL SPECIFICATION

MATERIAL	STEEL AND FROSTED	DRIVER LOCATION	INTEGRAL
	ACRYLIC	DIMMABLE AS STANDARD?	BY REQUEST ONLY
FINISH	GOLDEN BRONZE WITH SATIN BLACK	INSULATION RATING	CLASS I
LAMPHOLDER TYPE	INTEGRAL LED	IP RATING	IP20
INTEGRAL LIGHT SOURCE	LED 8W 2700K	PROJECTION	85MM
COLOUR TEMPERATURE	2700K	BACKPLATE DIMENSIONS	100MM DIAMETER
WATTAGE (W) - INTEGRAL LED	8W	NET PRODUCT WEIGHT	1.45KG
CE	YES	OVERALL HEIGHT AS SHOWN	250MM
UKCA	YES	OVERALL WIDTH AS SHOWN	250MM
UL	FOR UL PLEASE ENQUIRE.		

FOR MORE INFORMATION ABOUT THIS PRODUCT:

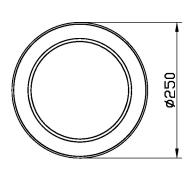
Email: sales@chelsom.co.uk | Call: +44 (0)1253 831400

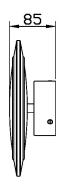
- CHELSOM -

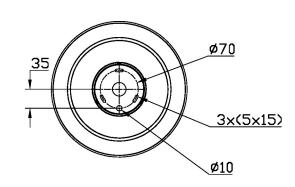
EST. 1947









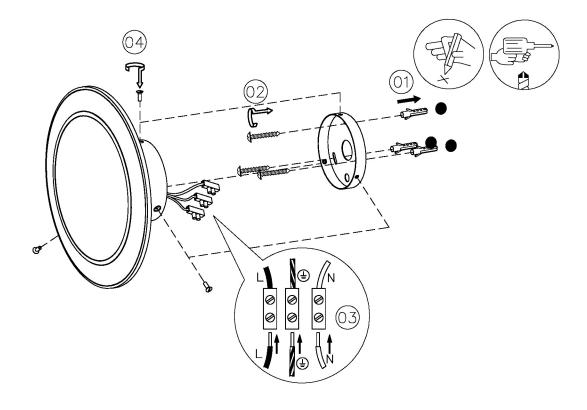


EC/5/250 Revision A

- CHELSOM -

EST. 1947

FOLLOW THE NUMBERED ASSEMBLY SEQUENCE



SLR Information

This product contains a light source of Energy Efficiency Class E Regulation 2021 No. 1095



LED light source replaceable by qualified person



Control gear replaceable by qualified person

www.chelsom.co.uk