EST. 1947





FEATURES

A CURVED SCULPTURED WALL LIGHT WHICH EMITS A WARM GLOW OF UP AND DOWN LIGHT REFLECTED OFF THE CHAMPAGNE GOLD INTERIOR. IS PRICED WITH AND COMES COMPLETE WITH LAMPS AS SHOWN.

MATERIAL

STEEL

FINISH

SATIN BLACK WITH CHAMPAGNE GOLD (BL/CHG)

RECOMMENDED LAMP

2 X G9 2W LED 3000K

CERTIFICATIONS

DIMENSIONS

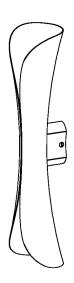
FULL TECHNICAL SPECIFICATION

MATERIAL	STEEL	DIMMABLE AS STANDARD?	BY REQUEST ONLY
FINISH	SATIN BLACK WITH	INSULATION RATING	CLASSI
	CHAMPAGNE GOLD (BL/CHG)	IP RATING	IP20
LAMPHOLDER TYPE	G9	PROJECTION	87MM
RECOMMENDED LAMP	2 X G9 2W LED 3000K	BACKPLATE DIMENSIONS	70 X 27MM
LAMP INCLUDED	YES	NET PRODUCT WEIGHT	0.35KG
MAX WATTAGE (RETROFIT)	10W	OVERALL HEIGHT AS SHOWN	400MM
CE	YES	OVERALL WIDTH AS SHOWN	98MM
UKCA	YES		
UL	YES		

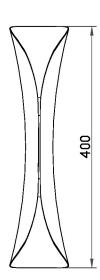
FOR MORE INFORMATION ABOUT THIS PRODUCT:

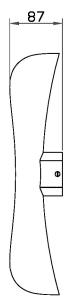
- CHELSOM -

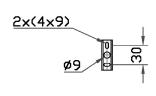
EST. 1947











CO/14/W2

Revision A

- CHELSOM -

EST. 1947

FOLLOW THE NUMBERED ASSEMBLY SEQUENCE

