CAMBRIDGE

EST. 1947



FEATURES

THIS TIMELESS DESIGN PROVIDES A FOCAL POINT FOR TRADITIONAL OR CONTEMPORARY INTERIORS. WITH SIMPLE STRAIGHT LINES, THE FITTING IS ENHANCED BY MUSHROOM PLEAT SHADES. MATCHING CHANDELIER AND OTHER SHADE FABRICS ARE AVAILABLE.

MATERIAL

STEEL

FINISH

GOLDEN BRONZE (GB)

RECOMMENDED LAMP

1 X E14 4W LED 2700K

CERTIFICATIONS

C € 器 以 🛓 IP20



DIMENSIONS



FULL TECHNICAL SPECIFICATION

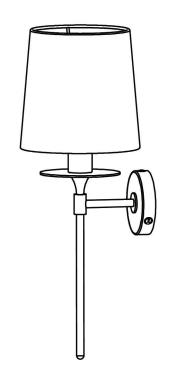
MATERIAL	STEEL	INSULATION RATING	CLASSI
FINISH	GOLDEN BRONZE (GB)	IP RATING	IP20
LAMPHOLDER TYPE	E14	PROJECTION	163MM
RECOMMENDED LAMP	1 X E14 4W LED 2700K	BACKPLATE DIMENSIONS	80MM DIAMETER
MAX WATTAGE (RETROFIT)	30W	NET PRODUCT WEIGHT	1KG
CE	YES	OVERALL HEIGHT WITH SHADE AS SHOWN	4451414
UKCA	YES		415MM
UL	YES	OVERALL HEIGHT WITHOUT SHADE	285MM
DIMMABLE AS STANDARD?	YES	OVERALL WIDTH WITH SHADE AS	
DIMMING TYPE	PHASE	SHOWN	150MM
		OVERALL WIDTH WITHOUT SHADE	100MM

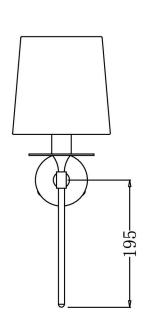
FOR MORE INFORMATION ABOUT THIS PRODUCT:

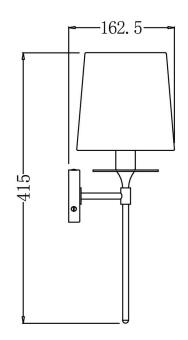
Email: sales@chelsom.co.uk | Call: +44 (0)1253 831400

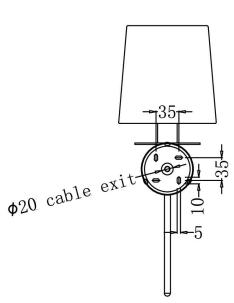
-CHELSOM-

EST. 1947









www.chelsom.co.uk

CM/10/W1 Revision A

-CHELSOM-

EST. 1947

FOLLOW THE NUMBERED ASSEMBLY SEQUENCE

