

EST. 1947





FEATURES

MATT OPAL GLASS GLOBE IS CENTERED WITHIN SHALLOW CONE WHICH REFLECTS THE WARM GLOW OF LIGHT. SUSPENDED WITH BLACK SILK COVERED CABLE. SUPPLIED FLAT-PACKED TO REDUCE PACKAGING VOLUME AND CARBON FOOTPRINT.

MATERIAL

STEEL AND GLASS

FINISH

BRUSHED BRASS WITH MATT OPAL GLASS

RECOMMENDED LAMP

1 X E14 4.5W LED 2700K

CERTIFICATIONS

C € K VL ± IP20

DIMENSIONS



FULL TECHNICAL SPECIFICATION

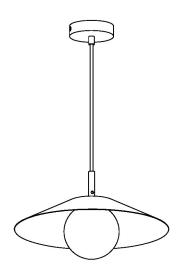
MATERIAL	STEEL AND GLASS	DIMMABLE AS STANDARD?	YES
FINISH	BRUSHED BRASS WITH	DIMMING TYPE	PHASE
	MATT OPAL GLASS	INSULATION RATING	CLASSI
LAMPHOLDER TYPE	E14	IP RATING	IP20
RECOMMENDED LAMP	1 X E14 4.5W LED 2700K	MINIMUM DROP	275MM
MAX WATTAGE (RETROFIT)	30W	MAXIMUM DROP	2125MM
CE	YES	CEILING PLATE DIMENSIONS	100MM DIAMETER
UKCA	YES	NET PRODUCT WEIGHT	2KG
UL	YES	OVERALL WIDTH AS SHOWN	350MM
SUSPENSION TYPE	BLACK SILK-COVERED CABLE	OVERALL WIDTH AS SHOWN	SSOIVIIVI

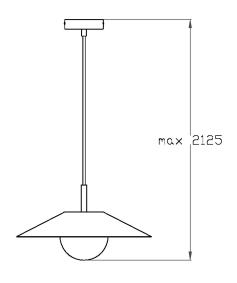
FOR MORE INFORMATION ABOUT THIS PRODUCT:

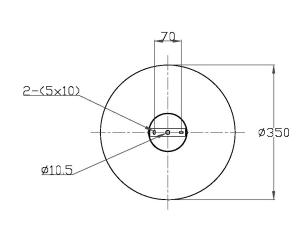
Email: sales@chelsom.co.uk | Call: +44 (0)1253 831400

- CHELSOM -

EST. 1947







AO/007/P

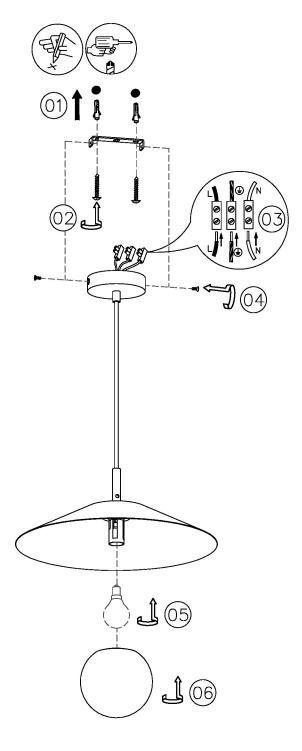
Revision A

www.chelsom.co.uk

- CHELSOM-

EST. 1947

FOLLOW THE NUMBERED ASSEMBLY SEQUENCE



www.chelsom.co.uk