

EST. 1947





FEATURES

THE PERFORATED METAL TAPERED HALF SHADE EMITS A WARM GLOW AND THROWS LIGHT ONTO THE OVAL BACKPLATE CREATING A HALO EFFECT AROUND ITS CONCAVE CURVED PERIMETER. 2500K FILAMENT LAMP RECOMMENDED.

MATERIAL

STEEL

FINISH

GOLDEN BRONZE WITH SATIN BLACK

RECOMMENDED LAMP

1 X E27 6W LED 2500K

CERTIFICATIONS

DIMENSIONS

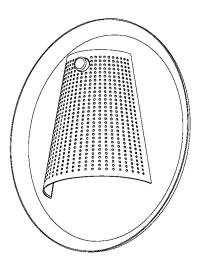
FULL TECHNICAL SPECIFICATION

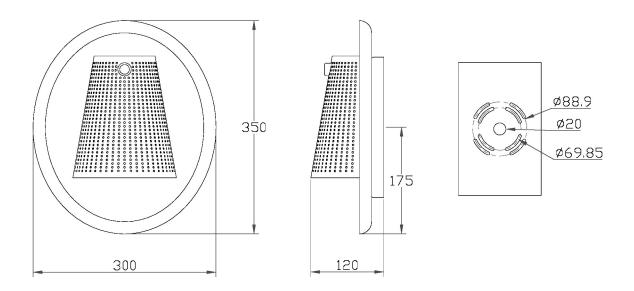
MATERIAL	STEEL	DIMMING TYPE	PHASE
FINISH	GOLDEN BRONZE WITH	INSULATION RATING	CLASSI
	SATIN BLACK	IP RATING	IP20
LAMPHOLDER TYPE	E27	PROJECTION	120MM
RECOMMENDED LAMP	1 X E27 6W LED 2500K	BACKPLATE DIMENSIONS	230 X 150MM
MAX WATTAGE (RETROFIT)	30W		
CE	YES	NET PRODUCT WEIGHT	2.2KG
LIVOA	VEC	OVERALL HEIGHT AS SHOWN	350MM
UKCA	YES	OVERALL WIDTH AS SHOWN	300MM
UL	YES		
DIMMABLE AS STANDARD?	YES		

FOR MORE INFORMATION ABOUT THIS PRODUCT:

- CHELSOM -

EST. 1947



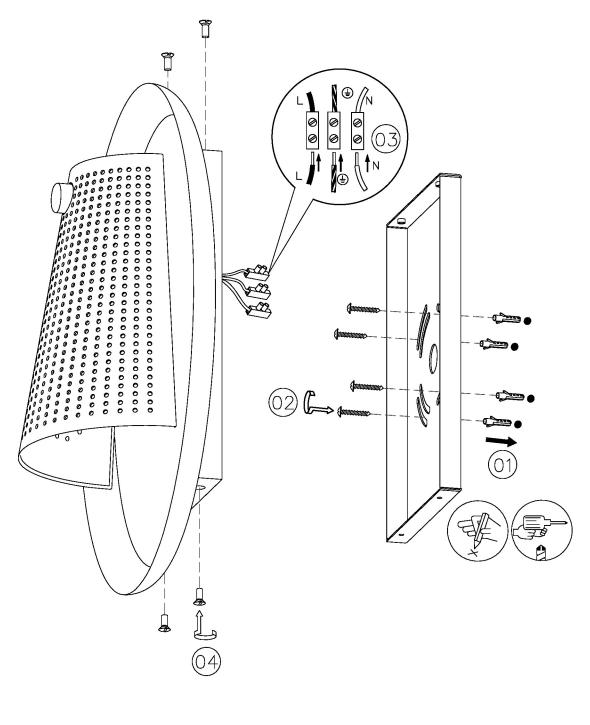


SF/29/W1
Revision A

-CHELSOM-

EST. 1947

FOLLOW THE NUMBERED ASSEMBLY SEQUENCE



www.chelsom.co.uk