

EST. 1947





FEATURES

A HEAVY AND DEEPLY RIBBED MATT OPAL CYLINDER SHADE SITS WITHIN A CONTRASTING GOLDEN BRONZE FRAME MOUNTED ONTO A STEPPED RECTANGULAR BACKPLATE. SUPPLIED FLAT-PACKED TO REDUCE PACKAGING VOLUME AND CARBON FOOTPRINT.

MATERIAL

STEEL AND GLASS

FINISH

GOLDEN BRONZE WITH MATT OPAL GLASS

RECOMMENDED LAMP

1 X E27 7W LED 2700K

CERTIFICATIONS

DIMENSIONS



FULL TECHNICAL SPECIFICATION

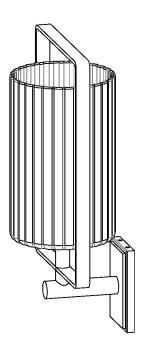
MATERIAL	STEEL AND GLASS	DIMMING TYPE	PHASE
FINISH	GOLDEN BRONZE WITH	INSULATION RATING	CLASSI
	MATT OPAL GLASS	IP RATING	IP20
LAMPHOLDER TYPE	E27	PROJECTION	170MM
RECOMMENDED LAMP	1 X E27 7W LED 2700K	BACKPLATE DIMENSIONS	120 X 80MM
MAX WATTAGE (RETROFIT)	30W	NET PRODUCT WEIGHT	3.25KG
CE	YES	OVERALL HEIGHT AS SHOWN	425MM
UKCA	YES		
UL	YES	OVERALL WIDTH AS SHOWN	225MM
DIMMABLE AS STANDARD?	YES		

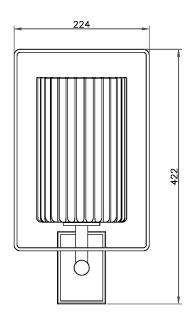
FOR MORE INFORMATION ABOUT THIS PRODUCT:

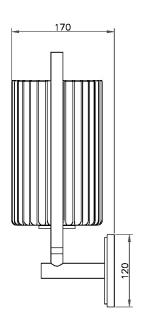
Email: sales@chelsom.co.uk | Call: +44 (0)1253 831400

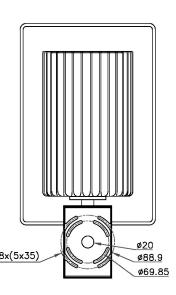
- CHELSOM -

EST. 1947









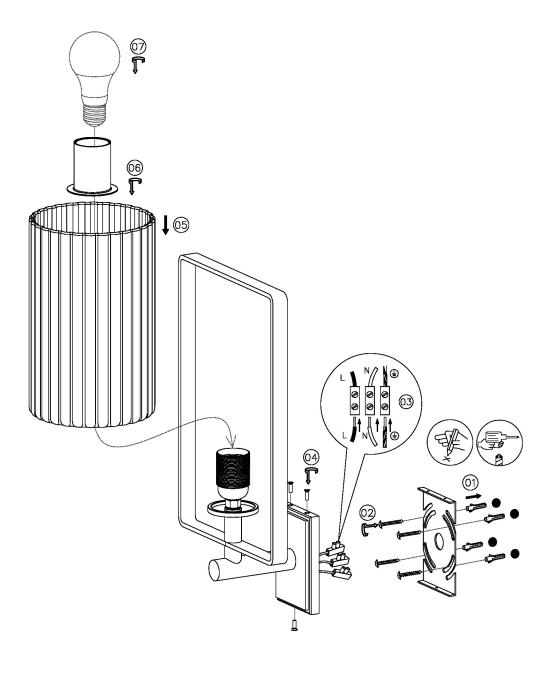
MA/9/W1 Revision A

www.chelsom.co.uk

- CHELSOM -

EST. 1947

FOLLOW THE NUMBERED ASSEMBLY SEQUENCE



www.chelsom.co.uk