

EST. 1947





#### **FEATURES**

IP44 BATHROOM WALL LIGHT WITH TWO ILLUMINATED LED TUBES. ALSO SUITABLE FOR HORIZONTAL MOUNTING. SUPPLIED FLAT-PACKED TO REDUCE PACKAGING VOLUME AND CARBON FOOTPRINT.

#### MATERIAL

STEEL WITH ACRYLIC

#### FINISH

BRUSHED BRASS (BRB) WITH CLEAR FROSTED ACRYLIC

#### **CERTIFICATIONS**

#### **DIMENSIONS**



## **FULL TECHNICAL SPECIFICATION**

MATERIAL	STEEL WITH ACRYLIC	DIMMABLE AS STANDARD?	BY REQUEST ONLY
FINISH	BRUSHED BRASS (BRB)	INSULATION RATING	CLASSI
	WITH CLEAR FROSTED ACRYLIC	IP RATING	IP44
LAMPHOLDER TYPE	INTEGRAL LED	BATHROOM ZONE	ZONE 2
INTEGRAL LIGHT SOURCE	LED 6W 2700K	PROJECTION	85MM
COLOUR TEMPERATURE	2700K	BACKPLATE DIMENSIONS	120 X 60MM
WATTAGE (W) - INTEGRAL LED	6W	NET PRODUCT WEIGHT	1.4KG
CE	YES	OVERALL HEIGHT AS SHOWN	650MM
UKCA	YES	OVERALL WIDTH AS SHOWN	60MM
UL	YES		
DRIVER LOCATION	INTEGRAL		

#### FOR MORE INFORMATION ABOUT THIS PRODUCT:

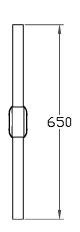
Email: sales@chelsom.co.uk | Call: +44 (0)1253 831400

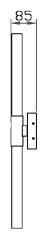
# - CHELSOM -

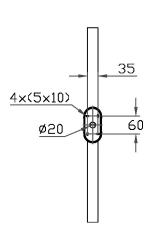
**EST. 1947** 











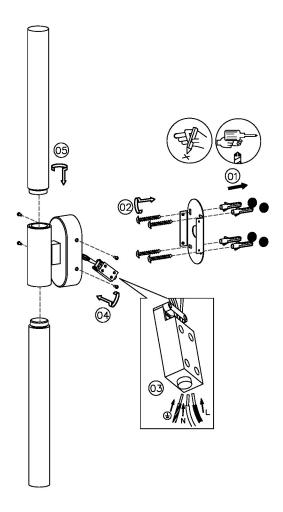
BW/82 Revision A

www.chelsom.co.uk

# - CHELSOM -

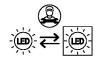
EST. 1947

## FOLLOW THE NUMBERED ASSEMBLY SEQUENCE



#### **SLR Information**

This product contains a light source of Energy Efficiency Class E Regulation 2021 No. 1095



LED light source replaceable by qualified person



Control gear replaceable by qualified person

www.chelsom.co.uk