

EST. 1947





FEATURES

A DECORATIVE GUESTROOM OR PUBLIC AREA WALL LIGHT WHICH FEATURES A HIGHLY DETAILED WOVEN CANE MESH BACKED ONTO PARCHMENT FABRIC. THE FABRIC FITS WTIHIN A WOODEN FRAME FINISHED WITH AN EBONY STAIN. HAS NATURAL PARCHMENT COLOURED TOP AND BOTTOM ACRYLIC DIFFUSERS.

MATERIAL

WOOD AND CANE WITH STEEL AND ACRYLIC DIFFUSERS

FINISH

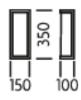
EBONY AND NATURAL CANE WITH SATIN BLACK METALWORK

RECOMMENDED LAMP

1 X E27 7W LED 2700K

CERTIFICATIONS

DIMENSIONS



FULL TECHNICAL SPECIFICATION


MATERIAL	WOOD AND CANE WITH	DIMMING TYPE	PHASE
	STEEL AND ACRYLIC DIFFUSERS	INSULATION RATING	CLASS I
FINISH	EBONY AND NATURAL	IP RATING	IP20
	CANE WITH SATIN BLACK METALWORK	PROJECTION	100MM
LAMPHOLDER TYPE	E27	BACKPLATE DIMENSIONS	350 X 150MM
RECOMMENDED LAMP	1 X E27 7W LED 2700K	NET PRODUCT WEIGHT	0.8KG
MAX WATTAGE (RETROFIT)	30W	OVERALL HEIGHT AS SHOWN	350MM
CE	YES	OVERALL WIDTH AS SHOWN	150MM
UKCA	YES		
UL	YES		
DIMMABLE AS STANDARD?	YES		

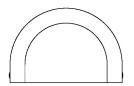
FOR MORE INFORMATION ABOUT THIS PRODUCT:

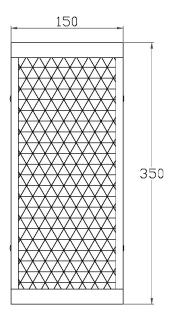
Email: sales@chelsom.co.uk | Call: +44 (0)1253 831400

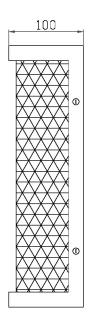
- CHELSOM -

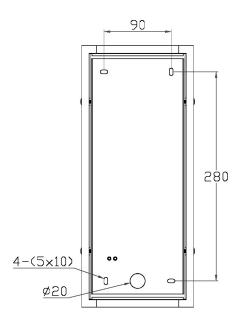
EST. 1947











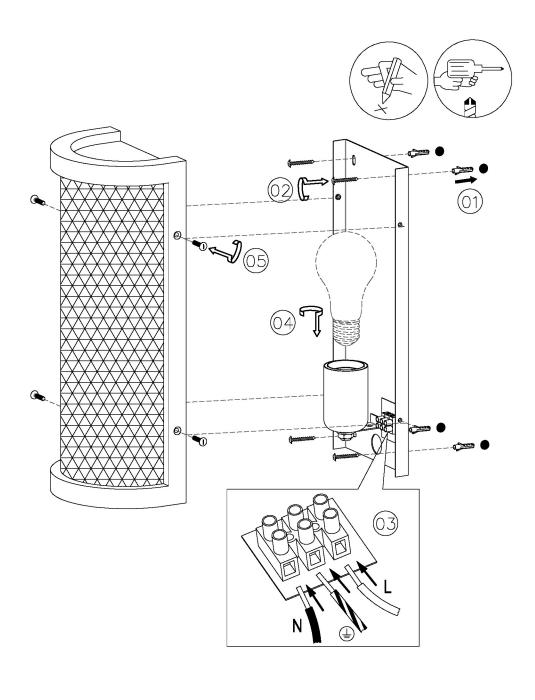
WV/18/W1
Revision A

www.chelsom.co.uk

- CHELSOM -

EST. 1947

FOLLOW THE NUMBERED ASSEMBLY SEQUENCE



www.chelsom.co.uk