

EST. 1947





FEATURES

DEEPLY RIBBED ELLIPTICAL SHAPED MOUTHBLOWN VENETO GLASS GIVES A DRAMATIC LIGHT EFFECT. THE GOLD TOP REFLECTOR LAMP AVOIDS GLARE AND PRODUCES STRIKING PATTERN OF LIGHT ONTO WALLS. PRICED WITH AND COMES COMPLETE WITH LAMP AS SHOWN. ALSO SUITABLE FOR CEILING MOUNTING.

MATERIAL

STEEL AND GLASS

FINISH

BRUSHED BRASS METALWORK WITH SMOKE (SMOKE) GLASS

RECOMMENDED LAMP

1 X E27 6W LED 2700K

CERTIFICATIONS

DIMENSIONS

| 300 | | 150 |



FULL TECHNICAL SPECIFICATION

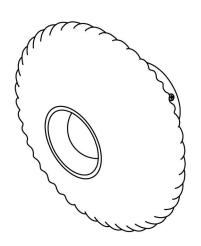
MATERIAL	STEEL AND GLASS	DIMMABLE AS STANDARD?	YES
FINISH	BRUSHED BRASS	DIMMING TYPE	PHASE
	METALWORK WITH SMOKE (SMOKE) GLASS	INSULATION RATING	CLASS I
LAMPHOLDER TYPE	E27	IP RATING	IP20
RECOMMENDED LAMP	1 X E27 6W LED 2700K	PROJECTION	150MM
LAMP INCLUDED	YES	BACKPLATE DIMENSIONS	100MM DIAMETER
MAX WATTAGE (RETROFIT)	30W	NET PRODUCT WEIGHT	2KG
CE	YES	OVERALL HEIGHT AS SHOWN	300MM
UKCA	YES	OVERALL WIDTH AS SHOWN	300MM
UL	YES		

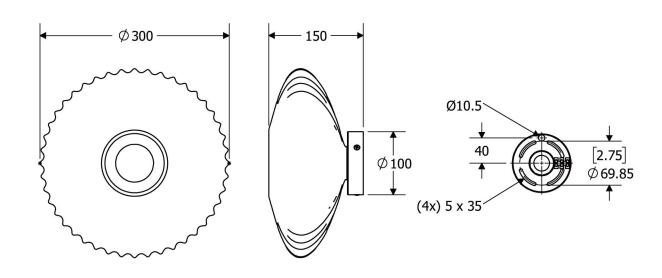
FOR MORE INFORMATION ABOUT THIS PRODUCT:

Email: sales@chelsom.co.uk | Call: +44 (0)1253 831400

-CHELSOM-

EST. 1947

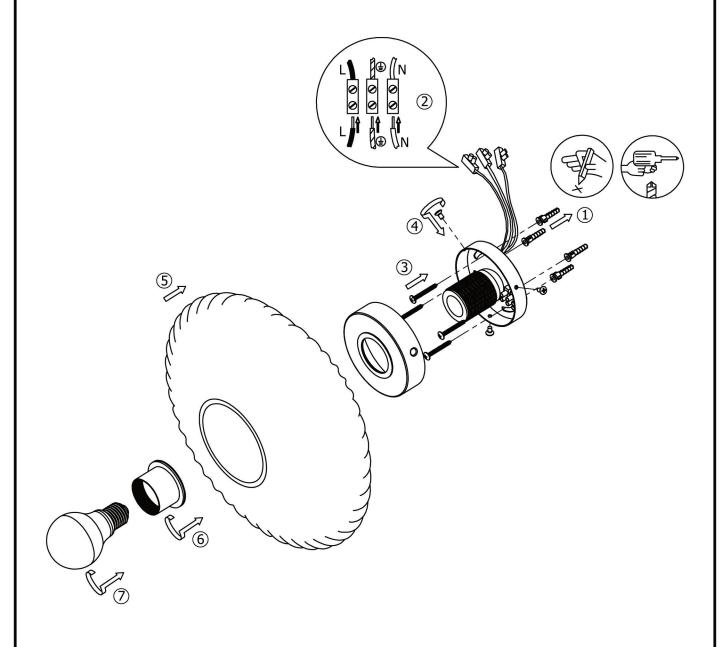




GE/742Revision A

-CHELSOM-

EST. 1947



www.chelsom.co.uk