GLASS EFFECT WALL

GE/1280/GL

EST. 1947



#### **FEATURES**

THE VENETO MOUTHBLOWN GLASS HAS GOLD LEAF HAND-APPLIED TO THE BACK GIVING A GOLDEN GLOW TO THE FRONT AND CRACKLE PATTERN AT THE BACK WHERE LIGHT STEEPS BETWEEN INDIVIDUAL GOLD LEAF SHEETS. PRICED WITH AND COMES COMPLETE WITH GOLD TOP REFLECTOR LAMP AS SHOWN. ALSO SUITABLE FOR CEILING MOUNTING.

#### MATERIAL

STEEL AND GLASS

#### **FINISH**

BRUSHED BRASS METALWORK WITH GOLD LEAF (GL) GLASS

### **RECOMMENDED LAMP**

1 X E27 6W LED 2700K

### **CERTIFICATIONS**

#### **DIMENSIONS**



# **FULL TECHNICAL SPECIFICATION**

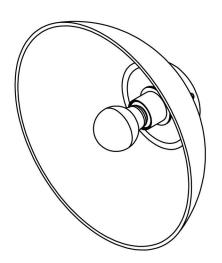
MATERIAL	STEEL AND GLASS	DIMMABLE AS STANDARD?	YES
FINISH	BRUSHED BRASS	DIMMING TYPE	PHASE
	METALWORK WITH GOLD LEAF (GL) GLASS	INSULATION RATING	CLASSI
LAMPHOLDER TYPE	E27	IP RATING	IP20
RECOMMENDED LAMP	1 X E27 6W LED 2700K	PROJECTION	130MM
LAMP INCLUDED	YES	BACKPLATE DIMENSIONS	100MM DIAMETER
MAX WATTAGE (RETROFIT)	30W	NET PRODUCT WEIGHT	1.4KG
CE	YES	OVERALL HEIGHT AS SHOWN	330MM
UKCA	YES	OVERALL WIDTH AS SHOWN	330MM
UL	YES		

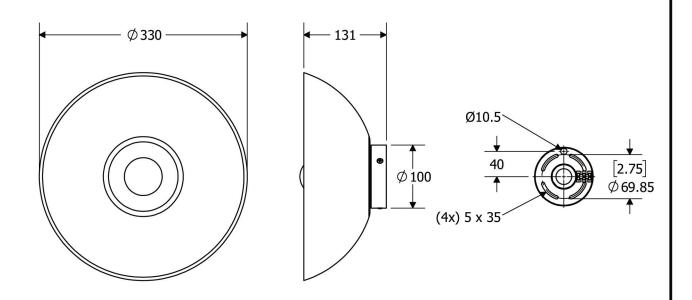
## FOR MORE INFORMATION ABOUT THIS PRODUCT:

Email: sales@chelsom.co.uk | Call: +44 (0)1253 831400

# -CHELSOM-

EST. 1947

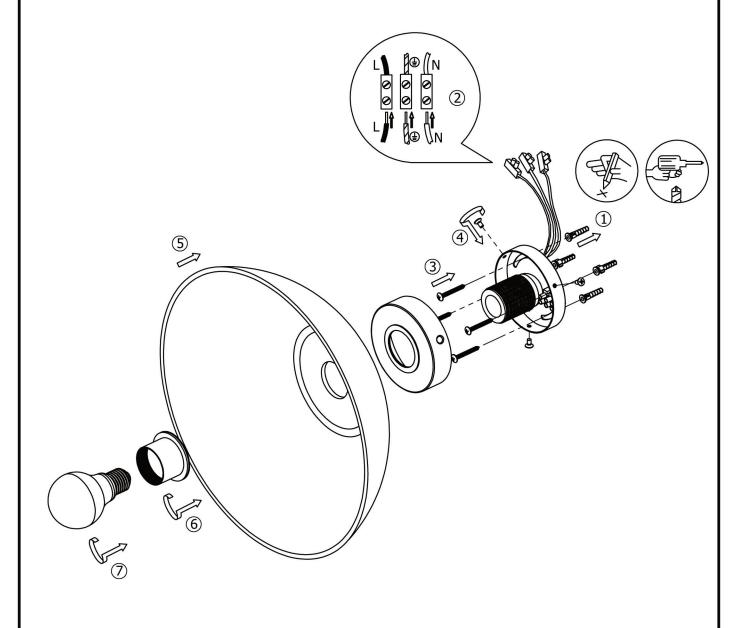




**GE/1280/GL**Revision A

# - CHELSOM-

EST. 1947



www.chelsom.co.uk